EASY RISER (WEAPON/RAVEN)

Included:

(2) 3/8-16 captured screw





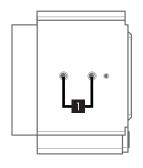


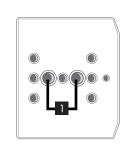
2. Select 3/8-16 SCREWS, tighten EASY RISER to

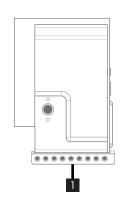
CAMERA with screwdriver.

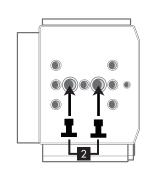
INSTALLATION

 Locate and align the two 3/8-16 HOLES on bottom of CAMERA and EASY RISER TOP.









© Wooden Camera, Inc. 2011-2015

EASY RISER (WEAPON/RAVEN)

Included:

(2) 3/8-16 captured screw

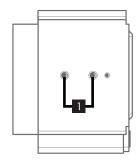


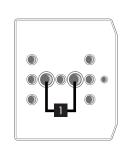




INSTALLATION

1. Locate and align the two 3/8-16 HOLES on bottom of CAMERA and EASY RISER TOP.





 Select 3/8-16 SCREWS, tighten EASY RISER to CAMERA with screwdriver.

