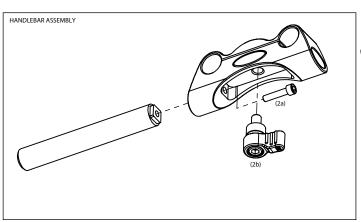
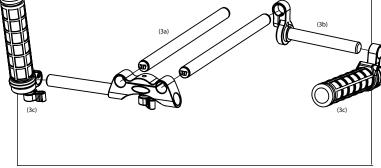


1 Steps needed for the Camera / DSLR Baseplate Assembly

1a: Attach appropriate set screw for Camera to Baseplate.
1b: Attach Camera to DSLR Baseplate



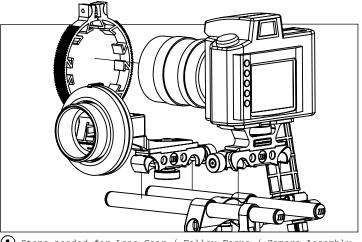


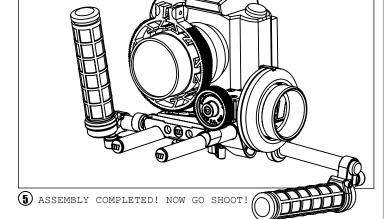
(2) Steps needed to assemble the Handlebar CLamp:

2a: Attach 4" Handlebar Rod to Handlebar Clamp. 2b: Thread Handlebar Clamp Tightening Screw

(3) Steps needed for CF Rods / Grip Rods / Hand Grip Assembly:

3a: Insert Carbon Fiber Rods into Handlebar Clamp3b: Attach 4" Grip Rod to CF Rod3c: Add Handgrips to both Handlebar Rod and Rear Grip Rod





4 Steps needed for Lens Gear / Follow Focus / Camera Assembly

4a: Attach Lens Gear to Camera Lens
4b: Attach Follow Focus to CF Rods
4c: Attach Camera / DSLR Baseplate Assembly to CF Rods
4c: Attach Camera / DSLR Baseplate Assembly to CF Rods
HELPFUL HINT: Lens Gear and Follow Focus need to be aligned properly. Make sure that Gear / Follow Focus / Camera alignment is set appropriately